

Student Quick Guide for Canvas

How to Login

 Go To: https://skagit.instructure.com

2. Login to Canvas using your MySVC email and password.

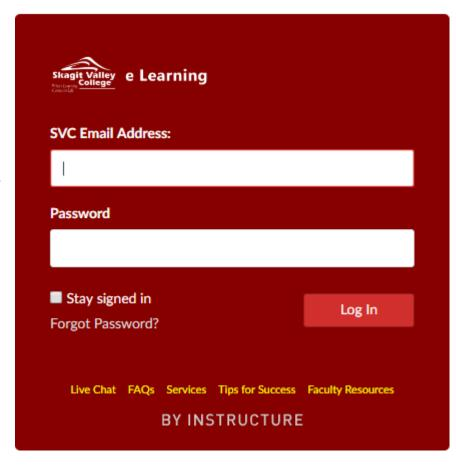
If for some reason you can't get your email and password to work, just click the in "Forgot Password" and follow on the screen instructions on how to reset your password or how to get help.

Getting help

Student Online Support:
Phone: (360) 416-2562
Email: elearning@skagit.edu

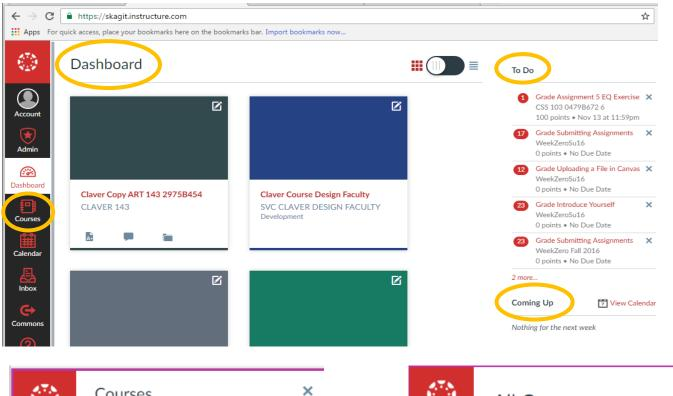
Live secure chat:

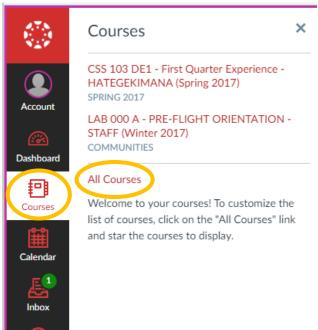
http://www.skagit.edu/soschat

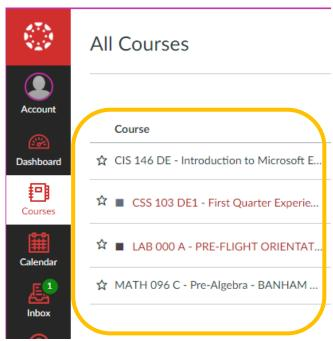


View Courses

1. Once you login, the first thing you will see is the **Dashboard**, **To Do** list and **Upcoming** activities to help you see what is happening in all your courses.







- 1) Click on Courses, the list of all your courses will appear. You may need to click "All Courses."
- 2) Click on the title of the course you want to view.
- 3) If you do not see your course listed under "All Courses" contact Registration. If your course is listed, but you are not able to access it, contact your instructor to ask how and when you will have access to it.

Additional Help

- Enroll in Introduction to Online Learning at: http://www.skagit.edu/news.asp?pagenumber=3866.
- Canvas Student Guides at: https://guides.instructure.com/m/4212.
- Also review helpful videos at: https://resources.instructure.com/courses/32/pages/canvas-student-tour-videos